

## Common mode filters

For automotive signal line

**ACT** series

ACT45B type

ACT45B

[1812 inch]\* (CAN-BUS)

\* Dimensions Code JIS[EIA]

## REMINDERS FOR USING THESE PRODUCTS

Before using these products, be sure to request the delivery specifications.

### SAFETY REMINDERS

Please pay sufficient attention to the warnings for safe designing when using these products.

⚠ REMINDERS
The storage period is less than 12 months. Be sure to follow the storage conditions (Temperature: 5 to 40°C, Humidity: 10 to 75% RF or less).  If the storage period elapses, the soldering of the terminal electrodes may deteriorate.
○ Do not use or store in locations where there are conditions such as gas corrosion (salt, acid, alkali, etc.).
Before soldering, be sure to preheat components.  The preheating temperature should be set so that the temperature difference between the solder temperature and chip temperature does not exceed 150°C.
Soldering corrections after mounting should be within the range of the conditions determined in the specifications. If overheated, a short circuit, performance deterioration, or lifespan shortening may occur.
When embedding a printed circuit board where a chip is mounted to a set, be sure that residual stress is not given to the chip due to the overall distortion of the printed circuit board and partial distortion such as at screw tightening portions.
Self heating (temperature increase) occurs when the power is turned ON, so the tolerance should be sufficient for the set thermal design.
Carefully lay out the coil for the circuit board design of the non-magnetic shield type.  A malfunction may occur due to magnetic interference.
Use a wrist band to discharge static electricity in your body through the grounding wire.
On not expose the products to magnets or magnetic fields.
On not use for a purpose outside of the contents regulated in the delivery specifications.
The products listed on this catalog are intended for use in general electronic equipment (AV equipment, telecommunications equipment, home appliances, amusement equipment, computer equipment, personal equipment, office equipment, measurement equipment, industrial robots) under a normal operation and use condition.  The products are not designed or warranted to meet the requirements of the applications listed below, whose performance and/or
quality require a more stringent level of safety or reliability, or whose failure, malfunction or trouble could cause serious damage to society, person or property.
If you intend to use the products in the applications listed below or if you have special requirements exceeding the range or conditions

- (1) Aerospace/Aviation equipment
- (2) Transportation equipment (electric trains, ships, etc.)

set forth in the each catalog, please contact us.

- (3) Medical equipment
- (4) Power-generation control equipment
- (5) Atomic energy-related equipment
- (6) Seabed equipment
- (7) Transportation control equipment

- (8) Public information-processing equipment
- (9) Military equipment
- (10) Electric heating apparatus, burning equipment
- (11) Disaster prevention/crime prevention equipment
- (12) Safety equipment
- (13) Other applications that are not considered general-purpose applications

When designing your equipment even for general-purpose applications, you are kindly requested to take into consideration securing protection circuit/device or providing backup circuits in your equipment.



## **Common mode filters**

## For automotive signal line

Product compatible with RoHS directive Compatible with lead-free solders AEC-Q200

# **Overview of ACT45B type**

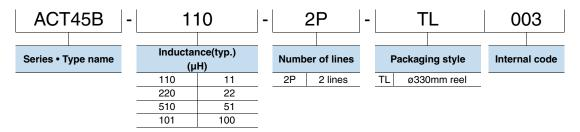
#### **FEATURES**

- Compatible with an operating temperature range of –40 to +150°C, so can be used for vehicle devices requiring compatibility with high temperatures.
- When mounting, the terminal and winding tape splicing part do not fuse.

#### APPLICATION

OCAN-BUS, FAXs, modems, ISDNs, etc.

#### PART NUMBER CONSTRUCTION



### ■ OPERATING TEMPERATURE RANGE, PACKAGE QUANTITY, PRODUCT WEIGHT

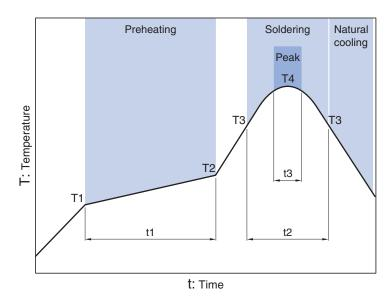
	Temperat	ure range	Package quantity	Individual weight
Туре	Operating temperature	Storage temperature*		
	(°C)	(°C)	(pieces/reel)	(g)
ACT45B	-40 to +150	-40 to +150	2,500	0.14

<sup>\*</sup> The Storage temperature range is for after the circuit board is mounted.

RoHS Directive Compliant Product: See the following for more details.https://product.tdk.com/info/en/environment/rohs/index.html



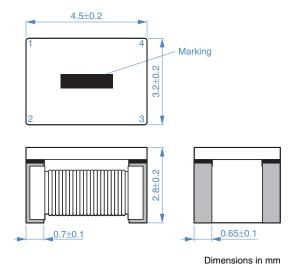
### ■ RECOMMENDED REFLOW PROFILE



Preheating Soldering Peak Temp. Temp. Temp. Time Time Time T1 T2 T4 t3 T3 150°C 180°C 60 to 120s 230°C 245°C 40s max. 5s

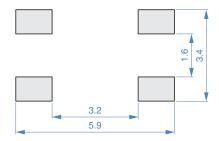


### ■SHAPE & DIMENSIONS



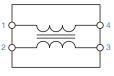


#### ■ RECOMMENDED LAND PATTERN



Dimensions in mm

### **CIRCUIT DIAGRAM**



No polarity

A Please be sure to request delivery specifications that provide further details on the features and specifications of the products for proper and safe use. Please note that the contents may change without any prior notice due to reasons such as upgrading.



#### ■ ELECTRICAL CHARACTERISTICS

#### **CHARACTERISTICS SPECIFICATION TABLE**

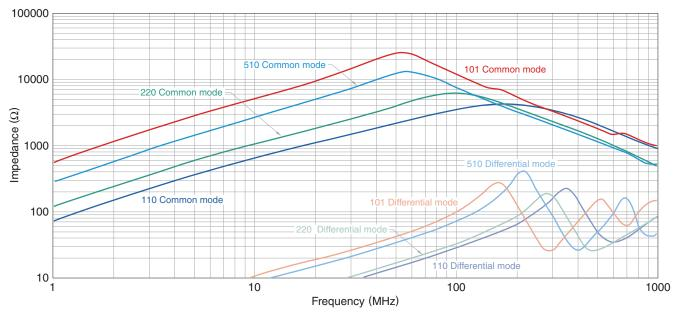
Commor impedan		Common mode inductance	Stray inductance	DC resistance	Rated current	Insulation resistance	Rated voltage	Part No.
[10MHz]		[100kHz]	[100kHz]					
( $\Omega$ )min.	( $\Omega$ )typ.	(μH)+50/-30%	(μH)typ.	( $\Omega$ )max.	(A)max.	(M $\Omega$ )min.	(V)max.	
300	600	11	0.05	0.6	0.25	10	50	ACT45B-110-2P-TL003
500	1200	22	0.08	1.0	0.2	10	50	ACT45B-220-2P-TL003
1000	2800	51	0.15	1.0	0.2	10	50	ACT45B-510-2P-TL003
2000	5800	100	0.20	2.0	0.15	10	50	ACT45B-101-2P-TL003

#### O Measurement equipment

Measurement item	Product No.	Manufacturer
Common mode impedance	4991A	Keysight Technologies
Common mode inductance	4294A	Keysight Technologies
DC resistance	4338A	Keysight Technologies
Insulation resistance	4339A	Keysight Technologies

<sup>\*</sup> Equivalent measurement equipment may be used.

### ☐ IMPEDANCE VS. FREQUENCY CHARACTERISTICS



#### O Measurement equipment

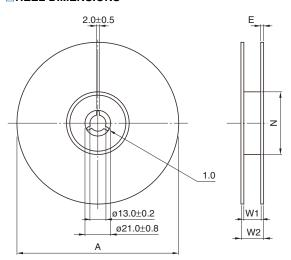
	• •
Product No.	Manufacturer
4991A	Keysight Technologies

<sup>\*</sup> Equivalent measurement equipment may be used.



### **■PACKAGING STYLE**

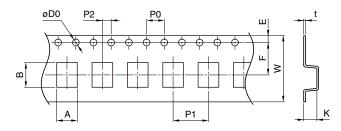
#### □REEL DIMENSIONS



71		/1 W2	IN	_
ACT45B ø3	330±2 13.5	±0.5 17.5±	1 100±1	2 typ.

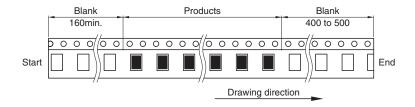
Dimensions in mm

#### **TAPE DIMENSIONS**



Dimensions in mm

T	Α		D0	_	_	DO	D4	DO	14/	17	
Type	Α	В	øD0	E	F	P0	PI	P2	VV	K	τ
ACT45B	3.6±0.1	4.9±0.1	1.55±0.05	1.75±0.1	5.5±0.05	4.0±0.1	8.0±0.1	2.0±0.05	12.0±0.2	3.05±0.1	0.3±0.05



Dimensions in mm

## **Mouser Electronics**

**Authorized Distributor** 

Click to View Pricing, Inventory, Delivery & Lifecycle Information:

## TDK:

ACT45B-101-2P-TL003 ACT45B-510-2P-TL003 ACT45B-220-2P-TL003 ACT45B-110-2P-TL003